

# Q1 FY 2014 Result Update August 2013







# GROWING TOGETHER

## Safe Harbor

This presentation and the accompanying slides (the "Presentation"), which have been prepared by Balkrishna Industries Limited (the "Company"), have been prepared solely for information purposes and do not constitute any offer, recommendation or invitation to purchase or subscribe for any securities, and shall not form the basis or be relied on in connection with any contract or binding commitment whatsoever. No offering of securities of the Company will be made except by means of a statutory offering document containing detailed information about the Company.

This Presentation has been prepared by the Company based on information and data which the Company considers reliable, but the Company makes no representation or warranty, express or implied, whatsoever, and no reliance shall be placed on, the truth, accuracy, completeness, fairness and reasonableness of the contents of this Presentation. This Presentation may not be all inclusive and may not contain all of the information that you may consider material. Any liability in respect of the contents of, or any omission from, this Presentation is expressly excluded.

Certain matters discussed in this Presentation may contain statements regarding the Company's market opportunity and business prospects that are individually and collectively forward-looking statements. Such forward-looking statements are not guarantees of future performance and are subject to known and unknown risks, uncertainties and assumptions that are difficult to predict. These risks and uncertainties include, but are not limited to, the performance of the Indian economy and of the economies of various international markets, the performance of the tyre industry in India and world-wide, competition, the company's ability to successfully implement its strategy, the Company's future levels of growth and expansion, technological implementation, changes and advancements, changes in revenue, income or cash flows, the Company's market preferences and its exposure to market risks, as well as other risks. The Company's actual results, levels of activity, performance or achievements could differ materially and adversely from results expressed in or implied by this Presentation. The Company assumes no obligation to update any forward-looking information contained in this Presentation. Any forward-looking statements and projections made by third parties included in this Presentation are not adopted by the Company and the Company is not responsible for such third party statements and projections.

# Standalone - Tire Business : Financial Highlights - Q1 FY2014



Rs.Crs	Q1 FY14	Q1 FY13	YoY %	Q4 FY13	QoQ%
Sales (MT)	34,944	37,000		34,061	
Net Sales	807	820		774	
Other Operating Income *	8	2		5	
Revenue	816	821	-1%	779	5%
Raw Material	415	483		412	
(Increase) / Decrease in Stock	12	(12)		15	
Employee Expenses	32	25		31	
Other Expenses	179	168		165	
EBITDA	179	157	14%	156	15%
EBITDA Margin	21.9%	19.1%		20.0%	
Other Income	17	1		11	
Interest & Finance Charges	4	6		3	
Net (Gain)/Loss on Foreign Currency transactions & translation	1	20		(3)	
Depreciation	35	23		32	
PBT	155	108		134	
Tax	52	35		49	
PAT	102	73	40%	85	21%
PAT Margin	12.6%	8.9%		10.9%	

<sup>\*</sup> Includes income pertaining to Export Incentive schemes amounting to Rs, 6 cr, Rs. 0.5 cr and Rs. 2 cr in Q1 FY14, Q1 FY13 and Q4 FY13 respectively Previous period figures have been regrouped/reclassified as per revised Schedule VI, wherever necessary



# Existing

# On-going Expansion at Bhui

# **Manufacturing Facilities**

Tire manufacturing facility

- Aurangabad, Maharashtra
- Bhiwadi, Rajasthan
- Chopanki, Rajasthan
- Bhuj, Gujarat

Mould Manufactuirng Unit

■ Dombivali, Maharashtra

- Ramp up to take place in a phased manner as below
  - FY 13 10,000 MT
  - FY 14 60,000 MT
  - FY 15 120,000 MT
- Rs. 1,720 Crs incurred till June 2013
- Rs. 580 Crs Capitalized till June 2013

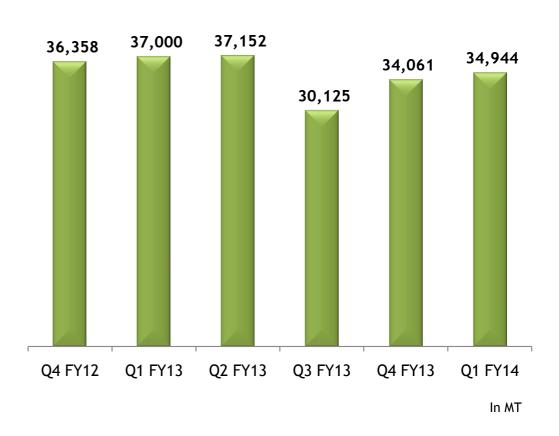
Post expansion: Achievable capacity 276,000 MT



# **Volume Trend**





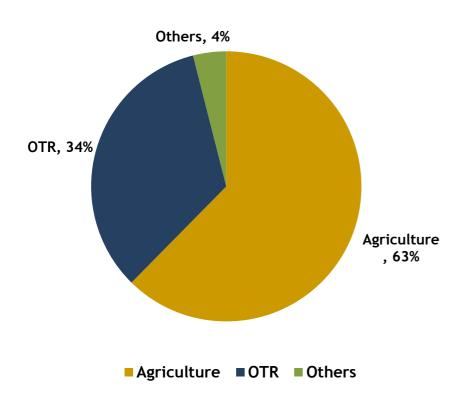


Guidance for FY 14: 145,000-150,000 MT



# One-stop shop for off highway tires

Sales Volume: Q1 FY2014



#### **Agriculture**

Tractors, Trailers, Farm equipments

#### **OTR**

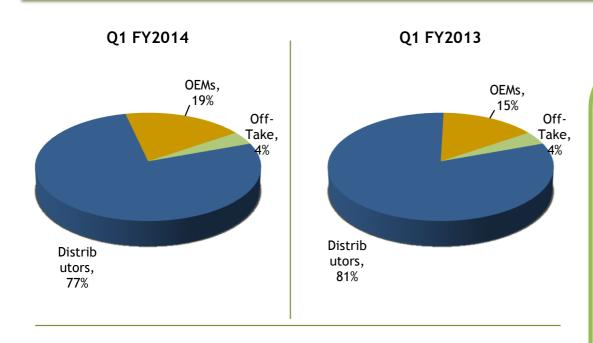
Industrial, Construction & Earth
Mover tires

#### **Others**

Sports, Utility vehicles, All Terrain Vehicles



## Presence in various sales channels



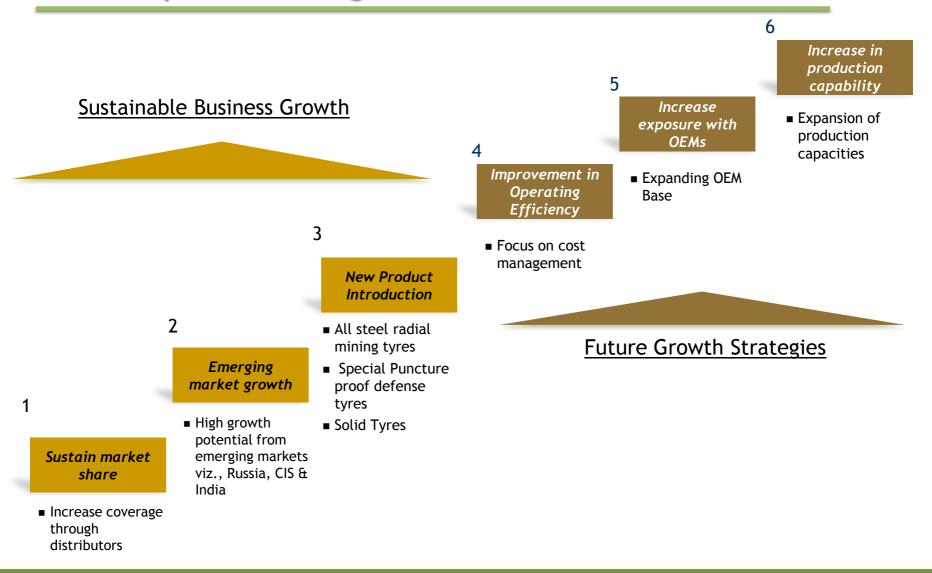
#### **Distributors**

- Caters to replacement market
- Strong global network
  - · Well diversified global distributor network
- Expanding market reach
  - · Increasing penetration of existing distributors
  - Adding new distributors





# Roadmap for future growth



# BKT GROWING TOGETHER

## **Demand Drivers**

Improving U.S. economy

Growing pace of activity in emerging markets

Rising demand for OTR tyres

Increasing brand acceptance among OEMs



### For further information, please contact:

Company: Investor Relations Advisors:

Balkrishna Industries Ltd. Mr. B K Bansal, Director - Finance bkbansal@bkt-tires.com

www.bkt-tires.com

Strategic Growth Advisors Pvt. Ltd. Mr. Gaurang Vasani / Ms. Swapnil Misra vgaurang@sgapl.net / mswapnil@sgapl.net

www.sgapl.net